1-1/2", 2", 3", 4", 6", 8" and 10" OMNI C2 Meter

# **Description**

1-1/2", 2", 3", 4", 6", 8" and 10" Sizes

The OMNI C<sup>2</sup> meter operation is based on advanced Floating Ball Technology (FBT).









## **Features**

#### **CONFORMANCE TO STANDARDS**

The OMNI C2 meter meets and far exceeds the most recent revision of AWWA Standard C701 and C702 class II. Additionally, the meter does not require a valve to meet these standards. Each meter is performance tested to ensure compliance. All OMNI meters are NSF/ANSI Standard 61, Annex F and G approved latest standards.

#### **PERFORMANCE**

The patented measurement principles of the OMNI C2 meter assure enhanced accuracy ranges, an overall greater accuracy, and a longer service life than any other comparable class meter produced. The OMNI C<sup>2</sup> meter has no restrictions as to sustained flow rates within its continuous operating range. The floating ball measurement technology allows for flows up to its rated maximum capacity without undue wear or accuracy degradation when installed in any orientation.

### CONSTRUCTION

The OMNI C<sup>2</sup> meter consists of two basic assemblies; the maincase and the measuring chamber. The measuring chamber assembly includes the "floating ball" impeller with a coated titanium shaft, hybrid axial bearings, integral flow straightener and an all electronic programmable register with protective bonnet. The maincase is made from industry proven Ductile Iron with an approved NSF epoxy coating. Maincase features are; easily removable measuring chamber, unique chamber seal to the maincase using a high pressure o-ring, testing port and an AWWA compliant strainer.

#### **OMNI ELECTRONIC REGISTER**

The OMNI C2 electronic register is hermetically sealed with an electronic pickup containing no mechanical gearing. The large character LCD displays AMR, Totalization and a Resettable Test Totalizer. OMNI register features; AMR resolution units that are fully programmable, Pulse output frequency that are fully programmable, Integral customer data logging capability, Integral resettable accuracy testing feature compatible with UniPro Testing Assistant Program, Large, easyto-read LCD also displays both forward and reverse flow directions and all with a 10-year battery life guarantee.

#### **MAGNETIC DRIVE**

Meter registration is achieved by utilizing a fully magnetic pickup system. This is accomplished by the magnetic actions of the embedded rotor magnets and the ultra sensitive register pickup probe. The only moving component in water is the "floating ball" impeller.

### **MEASURING ELEMENT**

The revolutionary thermoplastic, hydrodynamically balanced impeller floats between the bearings. The Floating Ball Technology (FBT) allows the measuring element to operate virtually without friction or wear, thus creating the extended upper and lower flow ranges capable on only the OMNI C2 meter.

#### **STRAINER**

The OMNI C2 with the AWWA compliant "V" shaped strainer using a stainless steel screen along with Floating Ball Technology (FBT) create a design that gives far improved accuracy even in those once thought questionable settings. A removable strainer cover permits easy access to the screen for routine maintenance.

#### **MAINTENANCE**

The OMNI C<sup>2</sup> meter is designed for easy maintenance. Should any maintenance be required, the measuring chamber and / or strainer cover can be removed independently. Parts and or a replacement measuring chamber may be utilized in the event repairs are needed. Replacement Measuring Chambers are available for the OMNI C<sup>2</sup> meters and may also be utilized for retrofitting to competitive meters to achieve increased accuracy and extended service life.

#### **AMR / AMI SYSTEMS:**

Meters and encoders are compatible with current Sensus AMR/AMI systems.

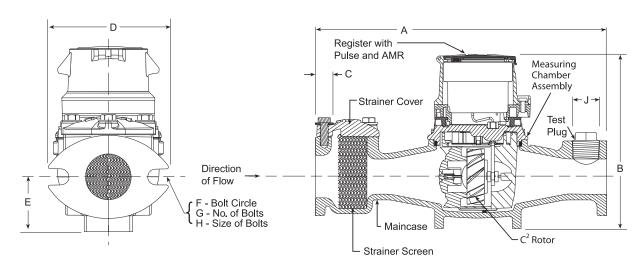
#### **GUARANTEE:**

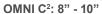
Sensus OMNI C2 Meters are backed by "The Sensus Guarantee." Ask your Sensus representative for details or see Bulletin G-500.

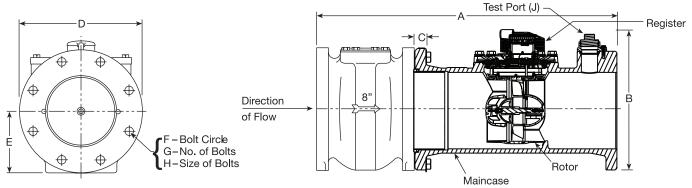


## OMNI C2: 1-1/2", 2", 3", 4", 6", 8" and 10" Sizes

OMNI C2: 1 1/2" - 6"







### **DIMENSIONS AND NET WEIGHTS**

Meter and Pipe Size	Normal Operating Range		Connections	Α	В	С	D	E	F	G	н	J	Net Weight	Shipping Weight
1-1/2" DN 40mm	.5 gpm .11 m³/hr	200 gpm 45 m³/hr	Flanged	13" 330mm	7-7/8" 200mm	15/16" 24mm	5-1/8" 130mm	2-5/16" 59mm	4" 102mm	2	5/8" 16mm	1" 25mm	18.8 lbs. 8.53 kg	22.5 lbs. 10.20 kg.
2" DN 50mm	.5 gpm .11 m³/hr	200 gpm 45 m³/hr	Flanged	15-1/4" 387mm	7-7/8" 200mm	1" 25mm	5-3/4" 146mm	2-5/16" 59mm	4-1/2" 114mm	2	3/4" 19mm	1" 25mm	25.4 lbs. 11.39 kg.	32.5 lbs. 14.74 kg.
3" DN 80mm	1 gpm .23 m³/hr	500 gpm 114 m³/hr	Flanged	17" 432mm	8-3/4" 222mm	3/4" 19mm	7-7/8" 200mm	4-1/8" 105mm	6" 153mm	4	5/8" 16mm	1" 25mm	45 lbs. 20.41 kg.	72.8 lbs. 33.02 kg.
4" DN 100mm	1.5 gpm .34 m³/hr	1000 gpm 227 m³/hr	Flanged	20" 508mm	11-3/16" 284mm	15/16" 24mm	9-1/8" 232mm	4-3/4" 121mm	7-1/2" 191mm	8	5/8" 16mm	1-1/2" 40mm	64.9 lbs. 29.44 kg.	72.8 lbs. 33.02 kg.
6" DN 150mm	3 gpm .68 m³/hr	2500 gpm 5687 m³/hr	Flanged	24" 610mm	13-1/4" 336mm	15/16" 24mm	11" 279mm	5-3/4" 146mm	9-1/2" 242mm	8	3/4" 19mm	1-1/2" 40mm	130 lbs. 48.5 kg.	155 lbs. 57.8 kg.
8" DN 200mm	4 gpm .91 m³/hr	2700 gpm 614 m³/hr	Flanged	30-1/8" 765 mm	15" 381 mm	11/16" 17 mm	13-1/2" 343 mm	6-3/4" 172 mm	11-3/4" 300 mm	8	3/4" 19 mm	2" NPT	471 lbs. 214 kg.	521 lbs. 236 kg.
10" DN 250mm	5 gpm 1.1 m³/hr	4000 gpm 908 m³/hr	Flanged	41-1/8 1045mm	19" 485mm	11/16" 17mm	16" 406mm	8-1/2" 216mm	14-1/4" 362mm	12	7/8" 22mm	2" NPT	685 lbs. 311 kg.	745 lbs. 338 kg.



## OMNI C2: 1-1/2", 2", 3", 4", 6", 8" and 10" Sizes

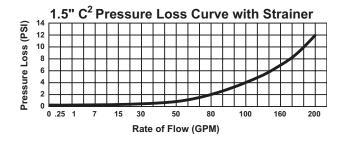
## **SPECIFICATIONS**

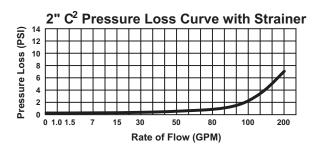
SERVICE	Measurement of potable and reclaim water.  Operating temperature range of 33 °F (56 °C) - 150 °F (65.6 °C)							
OPERATING RANGE (100% ± 1.5%)	1-1/2": .5 – 200 GPM (.11 - 45 m³/hr) 2": .5 – 200 GPM (.11 - 45 m³/hr) 3": 1.0 – 500 GPM (.23 - 114 m³/hr) 4": 1.5 – 1000 GPM (.34 - 227 m³/hr) 6": 3 – 2000 GPM (.68 - 454 m³/hr) 8": 4 – 2700 GPM (0.91 – 614 m³/hr) 10": 5-4000 GPM (1.1-908 m³/hr)							
LOW FLOW (95% – 101.5%)	1-1/2": .25 GPM (.06 m³/hr) 2": .25 GPM (.06 m³/hr) 3": .5 GPM (.11 m³/hr) 4": .75 GPM (.17 m³/hr) 6": 1.5 GPM (.34 m³/hr) 8": 2.5 GPM (0.57 m³/hr) 10": 3.5 GPM (0.88 m³/hr)							
MAXIMUM CONTINUOUS OPERATION	1-1/2": 160 GPM (36m³/hr) 2": 160 GPM (36 m³/hr) 3": 400 GPM (91 m³/hr) 4": 800 GPM (182 m³/hr) 6": 1600 GPM (363 m³/hr) 8": 2700 GPM (614 m³/hr) 10": 4000 GPM (908 m³/hr)							
MAXIMUM INTERMITTENT OPERATION	": 200 GPM (45 m³/hr) 00 GPM (45 m³/hr) 00 GPM (114 m³/hr) 000 GPM (227 m³/hr) 000 GPM (454 m³/hr) 400 GPM (773 m³/hr) 5000 GPM (1136 m³/hr)							
PRESSURE LOSS	JRE LOSS  1-1/2": 6.9 psi @ 160 GPM (48 bar @ 36 m³/hr) 2": 4.3 psi @ 160 GPM (30 bar @ 36 m³/hr) 3": 3.2 psi @ 400 GPM (.22 bar @ 91 m³/hr) 4": 6.4 psi @ 800 GPM (.51 bar @ 182 m³/hr) 6": 5.5 psi @ 1600 GPM (.56 bar @ 363 m³/hr) 8": 4 psi @ 2700 GPM (.27 bar @ 614 m³/hr) 10": 4.5 psi @ 4000 GPM (.31 bar @ 908 m³/hr)							
MAXIMUM OPERATING PRESSURE	200 PSI (13.8 bar)							
FLANGE CONNECTIONS	U.S. ANSI B16.1 / AWWA Class 125							
REGISTER	Fully electronic sealed register with programmable registration (Gal. /Cu.Ft./ Cu. Mtr. / Imp.Gal / Acre Ft.) Programmable AMR/AMI reading and pulse outputs Guaranteed 10 year battery life							
NSF APPROVED MATERIALS	Maincase:  Measuring Chamber: Rotor "Floating Ball": Radial Bearings: Thrust Bearings: Magnets: Strainer Screen: Strainer Cover: Test Plug:  Coated Ductile Iron Thermoplastic Thermoplastic Sapphire/Ceramic Jewel Ceramic Magnet Stainless Steel Stainless Steel Coated Ductile Iron Test Plug:  Coated Ductile Iron							

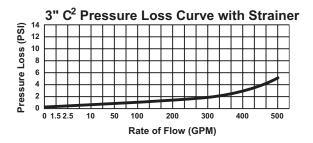


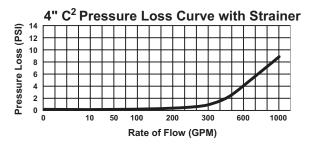
## OMNI C2: 1-1/2", 2", 3", 4", and 6" Sizes

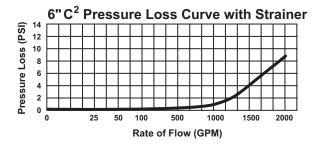
**Headloss Curves** 

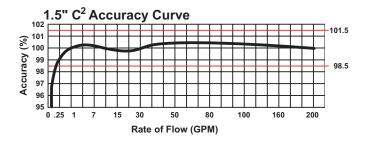


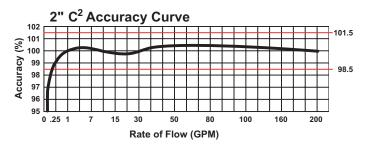


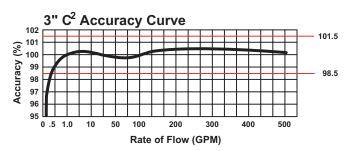


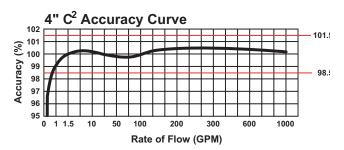


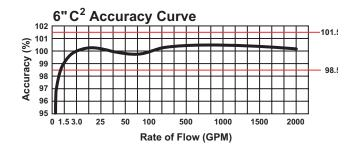








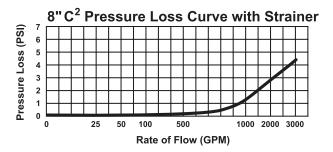


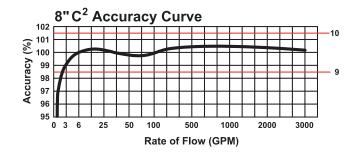


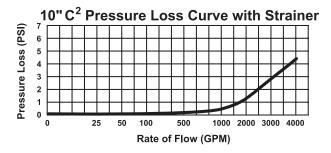


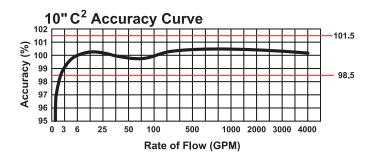
### OMNI C2: 8" and 10" Sizes

**Headloss Curves** 









© All products purchased and services performed are subject to Sensus' terms of sale, available at either; http://na.sensus.com/TC/TermsConditions.pdf or 1-800-METER-IT. Sensus reserves the right to modify these terms and conditions in its own discretion without notice to the customer.

This document is for informational purposes only, and SENSUS MAKES NO EXPRESS WARRANTIES IN THIS DOCUMENT. FURTHERMORE, THERE ARE NO IMPLIED WARRANTIES, INCLUDING WITHOUT LIMITATION, WARRANTIES AS TO FITNESS FOR A PARTICULAR PURPOSE AND MERCHANTABILITY. ANY USE OF THE PRODUCTS THAT IS NOT SPECIFICALLY PERMITTED HEREIN IS PROHIBITED.

