





Wafer Style Meter is also available CALIBRATION

Every ONICON F-3100 series flow meter is wet calibrated in a flow laboratory against standards that are directly traceable to international standards. A certificate of calibration accompanies every meter.

FEATURES

Exceptional Performance & Accuracy - ONICON F-3100 series meters deliver ± 0.4% of reading accuracy with as little as 3 diameters of straight pipe upstream of the meter, an exceptional level of performance by any standard.

Easy to Install and Use - Every ONICON meter is individually calibrated, configured and programmed using customer specific application data. Complex field programming is not required.

- **Excellent Long Term Reliability** ONICON electromagnetic flow meters have no moving parts. In addition, state-of-the-art electronics and proprietary noise filtering algorithms ensure years of accurate, trouble-free performance. This makes them the ideal choice for critical measurement applications or applications where water quality is less than ideal.
- Advanced Design Features Each meter is equipped with a multifunction user interface and display. Advanced programming options include an empty pipe detector, auto-zero and auto-calibration capabilities. A number of alarm options are also available.
- **Installation Flexibility** The F-3100 is an ideal choice for difficult installations as it only requires 3 diameters of straight pipe upstream and 2 diameters downstream for proper operation, in most applications.



For energy measurement applications, specify the F-3100 Flow Meter together with the System-10 BTU Meter to form an energy measurement system with exceptional accuracy and reliability.

Faraday's Law states that a voltage will be induced in a conductor (the conductive fluid) when it passes through a magnetic field (generated by the meter) and that voltage will be directly proportional to the velocity of the conductor (the fluid). This voltage is measured by electrodes on opposite sides of the flow tube and used to calculate the flow velocity.

DESCRIPTION

ONICON F-3100 series in-line electromagnetic flow meters are suitable for measurement of electrically conductive liquids, in a wide variety of applications. Inherently bi-directional, each F-3100 series meter is equipped with ONICON's standard transmitter that provides a single analog 4-20 mA output for flow rate and two programmable pulse outputs.

APPLICATIONS

- Chilled water, hot water, condenser water & water/glycol/brine solutions used in HVAC
- Bi-directional flow for primary/secondary bypass
- \bullet Process flow with conductivity greater than 5 $\mu S/cm$
- Domestic/municipal water

GENERAL SPECIFICATIONS

ACCURACY

- Accurate to within:
 - \pm 0.4% of reading from 3.3 to 33 ft/s
 - \bullet \pm 0.75% of reading from 1 to 3.3 ft/s
 - \pm 0.0075 ft/s at flows less than 1 ft/s

(continued on back)

www.mvandc.com | sales@mvandc.com | Phone 877.566.3837 | Fax 925.407.2903

GENERAL SPECIFICATIONS (cont.)

SENSING METHOD

Electromagnetic sensing (no moving parts)

AMBIENT TEMPERATURE RANGE

Electronics: 14° to 122° F

Sensor Body: Refer to Material vs. Temp graph

- **OUTER BODY MATERIAL OPTIONS**
 - Carbon Steel, painted
 - 316 Stainless Steel

FLOW TUBE (internal)

304 Stainless Steel

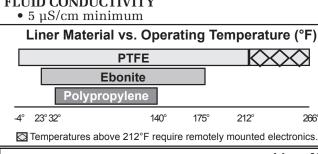
CONNECTION TYPES AVAILABLE

- ANSI Class 150 Flange
- ANSI Class 300 Flange
- Wafer

ELECTRICAL CONNECTIONS

Use 18-22 AWG shielded cable

FLUID CONDUCTIVITY



POWER SUPPLY OPTIONS



- 90 to 265 VAC, 44 to 66 Hz, 35 mA maximum
- 18 to 45 VDC or VAC, 44 to 66 Hz, 300 mA maximum

DISPLAY

16 character, 2-line alphanumeric LCD displays: flow rate and velocity, flow direction, totals, and alarm messages.

OUTPUT SIGNALS PROVIDED

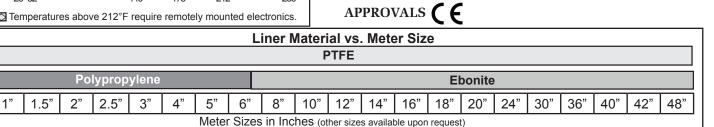
- Isolated 4 20 mA analog output for flow rate
- (2) Programmable digital/pulse outputs (configurable for frequency, pulse or directional flow)
- Optional: MODBUS RTU (RS485)

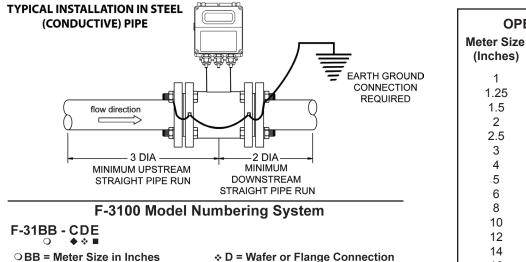
ELECTRONICS ENCLOSURE

- Reinforced Nylon, NEMA 4X (IP65)
- Optional: For outdoor use, epoxy painted aluminum NEMA 6 (IP67)
- Optional: Remote mount transmitter (either version) available, maximum distance from the sensor up to 164 ft @ conductivities \geq 200 µS/cm.

MAXIMUM OPERATING PRESSURE

230 - 580 psi depending on liner material and flange rating (Consult ONICON when higher pressure ratings are required)





0 = Wafer

1 = ANSI 150 Flange

3 = ANSI 300 Flange

1 = Integral Mount

2 = Remote Mount

the following:

E = Integral or Remote Mount

Electronics Enclosure

• (2) 316 SS electrodes

1 1.25	0.2 - 79 0.4 - 130
1.25	0.4 - 130
2	0.9 - 317
2.5	1.6 - 536
3	2.4 - 812
4	3.8 - 1,268
4 5	5.9 - 1,981
6	8.5 - 2,853
8	15 - 5,072
10	24 - 7,925
10	,
12	34 - 11,412
	47 - 15,533
16	61 - 20,288
18	77 - 25,678
20	95 - 31,701
24	137 - 45,649
30	214 - 71,326
36	308 - 102,710
40	380 - 126,803
42	417 - 139,800
48	547 - 182,596
*Note: The default low flow cut-off	
is set for 0.1 ft/sec	

OPERATING RANGE

Flow Rate (GPM)

(0.1 ft/sec* - 33 ft/sec)

2 = Carbon steel / Polypropylene 3 = Carbon steel / Ebonite

1 = Carbon steel / PTFE

05 = 5"

06 = 6"

08 = 8"

10 = 10"

Above 10":

C = Body Material & Liner Material

BB = meter size

01 = 1"

13 = 1.25"

15 = 1.5"

25 = 2.5"

02 = 2"

03 = 3"

04 = 4"

- Viton o-rings on Polypropylene lined meters

Default configurations include

www.mvandc.com | sales@mvandc.com | Phone 877.566.3837 | Fax 925.407.2903