

evoQ₄ Electromagnetic Meter Sensus Encoder Module



Specification

Protocol Sensus V frame
Encoded digits 6 most significant

V_6

v_8-8 most significant

Encoder ID 10 digit fixed
Power source Lithium battery (10 yr)
Environmental rating NEMA 6P / IP68

(with appropriate splice kit)

Cable lengths (bare wire) 30 feet, 90 feet

Optional connectors (25') Itron In Line Connector™ Nicor Connector™

Compatibility MegaNetTM Enc MTU

Itron[™] 60W, 60W-R, 200W, 100W Datamatic[™] Firefly, MOSAIC

Others, contact AMI provider tech support

Materials module ABS Resin

3 conductor AWG 22 cable

Operation

The Elster AMCO Water evoQ4 Sensus Protocol encoder module is designed for use with 3 wire radio endpoints. The 3 wire to 2 wire adapter module is necessary to allow the encoder to interface with 2 wire endpoints such as wall or pit pads for touch reading or AMR devices that utilize a 2 wire coupler integrated into the radio module.

The encoder reading is obtained through the normal means of interrogation of the reading point via radio endpoint.

The Sensus (also called V frame) protocol is transmitted from the encoder module and reported to the interrogating device.

Reading resolution is determined by the version of Sensus protocol encoder module used and the programming set in the handheld. Either 6 digit or 8 digit reads are transmitted.

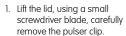






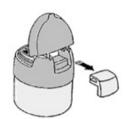
evoQ4 size and units	1.5"-4" USG	6"-12" USG	1.5"-4" CuFt	6"-12" CuFt	1.5"-4" M3	6"-12" M3
Resolution						
6 Digit Sensus encoder module	123456 x 1000	123456 x 1000	123456 x 100	123456 x 100	123456 x 1	123456 x 1
	USG	USG	CuFt	CuFt	M3	M3
8 Digit Sensus encoder module	12345678 x 10	12345678 x 10	12345678 x 1	12345678 x 1	12345678 x	12345678 x 10
	USG	USG	CuFt	CuFt	10 Litre	Litre



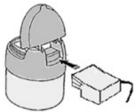




2. Remove the blank cover by lifting up...



3. ...and then slide out.

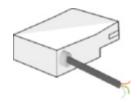


4. Fit the Encoder unit in the opposite manner to the cover removal.



Replace the securing clip (lugs uppermost).

WARNING: Take care not to dislodge the rubber gasket on the underside of the unit when fitting / removing.



Generic Wire Diagram:

Red: Data White: V+ (power) Black: V0 (ground)



www.elsteramcowater.com

United States
Elster AMCO Water, LLC
10 SW 49th Avenue, Building 100
Ocala, FL 34474
T +1 800 874 0890
F +1 352 368 1950
watermeters@us.elster.com

Canada
Elster Canadian Meter Company Inc.
1100 Walker's Line, Suite 101
Burlington, Ontario L7N 2G3
T+1 866 703 7581
F+1 905 634 6705
watermeters@ca.elster.com

Caribbean
Elster AMCO Water, Inc.
P.O. Box 225, Carretera 112 KM 2.3
Isabella, PR 00662
T+1787 872 2006
F+1787 872 5427
prwatermeters@pr.elster.com

© 2013 by Elster. All rights reserved.

The company's policy is one of continuous product improvement and the right is reserved to modify the specifications contained herein without notice. These products have been manufactured with current technology and in accordance with applicable AWWA Standards.

Lit Ref: evoQ₄ENCS/05-13